HELI-8IS



ANTENNAS | HELI-8IS

2400 - 2500 MHZ HIGH GAIN MINE/TUNNEL ANTENNA



















00-2500 MHz 14 c

Circular polarised helical antenna

- Wi-Fi compatible
- Bi-directional
- Ruggedised
- Future proof

Product Overview

This high gain directional antenna compliments our Wi-Fi MinePoynt tunnel and mine antennas. The combination of MinePoynt beam antennas for long distance thru-tunnel links with this directional antenna, exploits Poynting's fifteen years' experience in designing and manufacturing antennas for underground mining data networks. This antenna is also suitable for oil/gas chemical environments where IS equipment is required. The HELI 8 IS tunnel antenna is the ideal antenna for 2.4-2.5 GHz wireless applications in tunnels. In tests, both the data rate and range achieved with this antenna was greater than obtained when using linearly polarized panel antennas of the same gain. The hardy construction of this antenna makes it ideal for the mining environment. The A-HELI-0008 IS is an Intrinsically Safe antenna with high resistivity non static radome. This antenna is also suitable for oil/gas chemical environments where IS equipment is required. A-HELI-0008 IS is a bi-directional antenna whilst the closely related A-HELI-0003 fires in one direction. This antenna gives you a low cost network infrastructure for current voice and data needs in mines and tunnels.

Features

- Proven antenna performance giving maximum range in all directions
- Ideal where the other devices used polarisation could change
- High gain over the 2400 MHz Wi-Fi band
- Versatile installation mounting options
- Lightweight

Application Areas

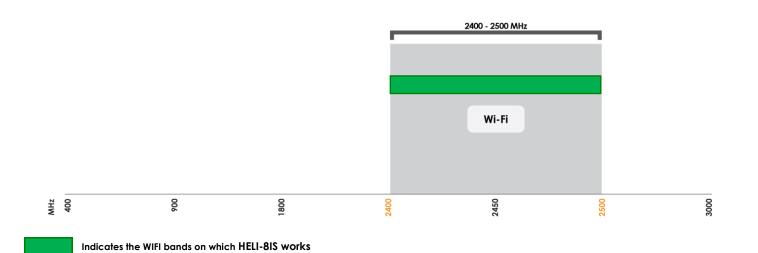
- Supplementing fibre/cable networks by providing wireless "Hotspots" to areas to enhance mobility or extend networks to inaccessible areas such as mines and tunnels
- Underground telemetry
- Creation of complete in tunnel/mine wide data networks and or internet connectivity
- Seamless connection to personnel using VOIP phones, smart devices and tablets
- M2M applications
- Extension/deployment of wireless connectivity on oil rigs, refinery, factories where intrinsically safe equipment is required





Frequency Bands

The HELI-8IS is a wide-band antenna that works from 2400 – 2500 MHz



Antenna Overview

	WIFI
Ports	1
SISO / MIMO	SISO
Frequency Bands	2400 - 2500 MHz
Peak Gain	14 dBi
Coax Cable Type	N/A
Coax Cable Length	N/A
Connector Type	N-type(f)



Electrical Specifications

Frequency bands: 2400-2500 MHz

Gain (max):

VSWR: <3:1

Feed power handling: 30 W

Input impedance: 50 Ohm (nominal)

Polarisation: Left-Hand Circular

DC short: No

Coax Cable & Connector Type

Cable length: Up to 15m HDF 195 (extension)

Coax cable type: N/A

Connector type: N-type solder Jack, panel mount

*The coax cable & connector is factory mounted to the antenna

Product Box Contents

Antenna: A-HELI-0008IS

Mounting bracket: Two 6mm eyebolts for ceiling mount

Ordering Information

Commercial name: HELI-8IS

Order product code: A-HELI-0008IS

EAN number: 0707273468772

Mechanical Specifications

Product dimensions 2050 mm x 140 mm x 140 mm

Packaged dimensions: 2100 mm x 150 mm x 190 mm

Weight: 5.1 kg

Packaged weight: 6.02 kg

Radome material: PVC

Radome colour: PANTONE 447 C

RAL 000 25 00

Mounting Type: Ceiling Mount

Environmental Specifications, Certification & Approvals

Wind Survival: <120 km/h

Temperature Range (Operating): $-20^{\circ}\text{C} + 70^{\circ}\text{C}$

Environmental Conditions: Outdoor/Indoor

Water ingress protection ratio/standard: IP 65

Salt Spray: MIL-STD 810F /ASTM B117

Operating Relative Humidity: Up to 98%

Storage Humidity: 5% to 95% - non-condensing

Storage Temperature: $-20^{\circ}\text{C to } +70^{\circ}\text{C}$

Enclosure Flammability Rating: UL 94-HB

Impact resistance: IK 08

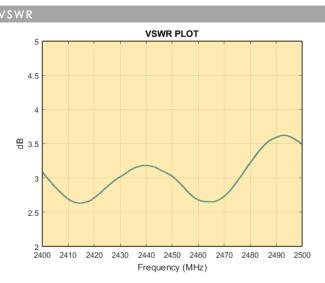
Product Safety & Complies with CE and RoHS standards **Environmental:**







Antenna Performance Plots

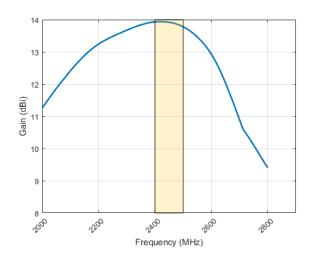


Voltage Standing Wave Ratio (VSWR)

VSWR is a measure of how efficiently radio-frequency power is transmitted from a power source, through a transmission line, into a load. In an ideal system, 100% of the energy is transmitted which corresponds to a VSWR of 1:1.

The HELI-8IS delivers superior performance across all bands with a VSWR of 3:1 or better across 90% of the bands.

GAIN (EXCLUDING CABLE LOSS)



Gain* in dBi

14 dBi is the peak gain across all bands from 2400 - 2500 MHz

Gain @ 2400 – 2500 MHz:

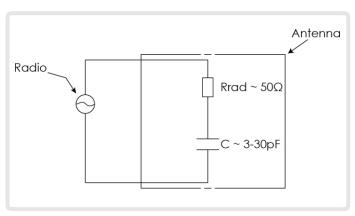
14 dBi

*Antenna gain measured with polarisation aligned standard

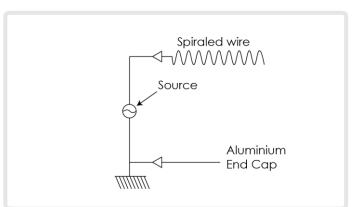
Intrinsically Safe Electrical Diagram

- Capacitance as measured between the inner spiral and the base plate 3-30 pF
- Frequency 2.4-2.5 GHz
- The A-HELI-0008 is a transducer that transforms the electrical currents and voltages received at its input terminals and radiates this energy in the form of an electromagnetic wave (and visa-versa)

Equivalent circuit



Electrical schematic A-HELI-0003



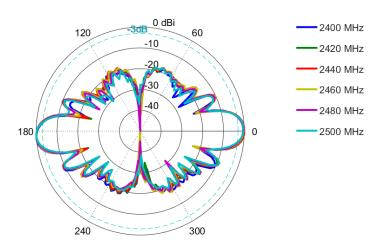
- Pmax = 87 mW
- Vmax = 2,95V
- Imax = 60mA

Surface resistivity: $1m\Omega/\Box$ to $15\Omega/\Box$



Radiation Patterns

Azimuth & Elevation: 2400 – 2500 MHz



Contact Poynting

Poynting Antennas (Pty) Ltd - Head Office

Unit 4, N1 Industrial Park Landmarks Avenue, Samrand, 0157 South Africa

Phone: +27 (0) 12 657 0050 **E-mail:** sales@poynting.co.za

Poynting Europe

Regus Business Center Neue Messe Riem Kronstadter Straße 4 81677 München Germany

Phone: +49 89 208026538

E-mail: sales-europe@poynting.tech