OMNI-496



ANTENNAS | OMNI-496 SERIES

DUAL BAND WI-FI MARINE ANTENNA

2400-2500, 3300-3800 & 5000-6000 MHz HIGH GAIN OMNI-DIRECTIONAL ANTENNA















2.4-2.5 & 5-6 GHz













- This antenna also supports the Wi-Fi/WiMax/LTE 3.3GHz- 3.8Ghz frequencies with a max gain of 7.5dBi
- Compliant with IEEE 802.11a, 802.11b, 802.11g, 802.11n, 802.11ac wireless standard
- Easy mounting with feed through 1-inch marine standard mounts
- Robust and All-weather proof (IP 68)
- UV and Saltwater protected against tempestuous weather
- Various mounting options available
- This antenna is designed for Wi-Fi coverage on deck of the













Product Overview

The OMNI-496 Dual-Band Wi-Fi Omni directional antenna, developed by Poynting Antennas, can connect to any Wi-Fi access point whether it is older Wi-Fi technology or new dual band 802.11ac enabled Wi-Fi technology. These antennas can resolve channel saturation and provide the ultimate in Wi-Fi performance and flexibility. The OMNI-496 is an IP68 marine version of its urban, industrial & commercial counterpart; the OMNI-296.

The antenna operates in two frequency bands 2.4 GHz and 5 GHz, offering excellent utilization of the radio spectrum. This Antenna has a maximum 6dBi gain at 2.4GHz band and 7.5dBi gain at the 5GHz band, which offers the best performance with reliable connections. The antenna has a N-Type female connector at its base which can be terminated to a cable of the desired type and length.

Features

- On deck marine applications / Yachts / Boats / Ferries
- IoT and M2M
- Poor data signal reception
- Improve data transmission connection reliability &
- Wi-Fi Applications

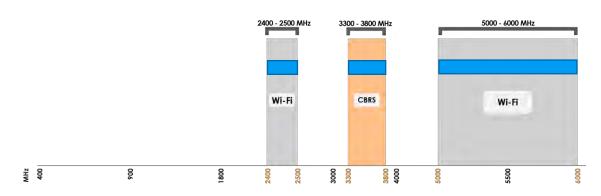


Antenna Overview

	Wi Fi DUALBAND
Frequency Bands	2400 – 2500, 3300 – 3800 & 5000 - 6000 MHz
Peak Gain	7.5 dBi
Coax Cable Type	N/A
Coax Cable Length	N/A
Connector Type	N Type female

Frequency bands

The OMNI-496 is suitable for the following frequency bands | 2400-2500 | 3300-3800 MHz | 5000-6000 MHz |

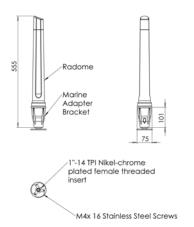


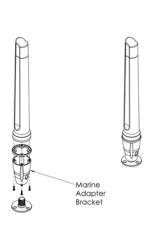


Indicates the frequency bands which OMNI-496 supports

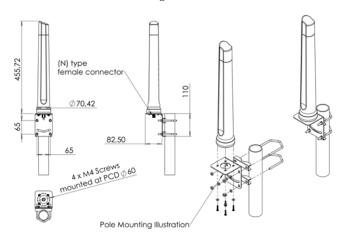
Technical Drawings

With Standard Marine Mounting:





With Standard L-Bracket Mounting:





Electrical Specifications

2400-2500 MHz Frequency bands: 3300-3800 MHz

5000-6000 MHz

Gain (max): 7.5 dBi

VSWR: ≤2.5:1

10 W Feed power handling:

Input impedance: 50 Ohm (nominal)

Linear Vertical

Coax cable loss: Optional, cable dependant

DC short: Yes

Coax Cable & Connector Type

Cable length: N/A

N/A Coax cable type:

N-Type Female Connector type:

*The connector is factory mounted to the antenna

Product Box Contents

Antenna: A-OMNI-0496

Marine Adapter (1" -14 TPI) Mounting bracket:

& L-bracket (Ø30-50mm Pole)

Ordering Information

OMNI-496

Order product code: A-OMNI-0496-V1

EAN number: 6009880915156 Mechanical Specifications

Product dimensions ± 560 mm x 75 mm (Incl. BRKT-40)

Packaged dimensions: 580 mm x 95 mm x 90 mm

0.41 Kg

Packaged weight: 1.21 Kg

UV Stable SAN Marine ASA Radome material:

Radome colour: Brilliant White

Pantone P 179-1 C

Standard 1" -14 TPI marine mount Mounting Type:

& Wall/pole mount

Environmental Specifications, Certification & Approvals

<160 km/h

Temperature Range (Operating): -40°C to +80°C

Environmental Conditions: Outdoor/Indoor

Water ingress protection ratio/standard: IP 68

MIL-STD 810F/ASTM B117

Operating Relative Humidity: Up to 98%

Storage Humidity: 5% to 95% - non-condensing

Storage Temperature: -40°C to +80°C

Flammability Rating: UL 94-HB

Impact resistance: IK 08

Product Safety & Complies with CE, EN, CSA, RoHS and IEC Environmental:





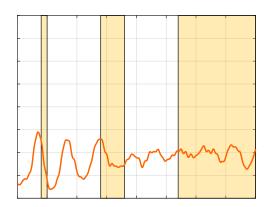






Antenna Performance Plots

VSWR

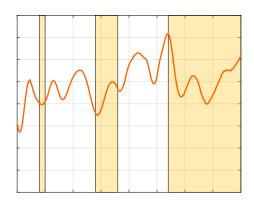


Voltage Standing Wave Ratio (VSWR)

VSWR is a measure of how efficiently radio-frequency power is transmitted from a power source, through a transmission line, into a load. In an ideal system, 100% of the energy is transmitted which corresponds to a VSWR of 1:1.

The OMNI-496 delivers superior performance across all bands with a VSWR of ≤ 2.5

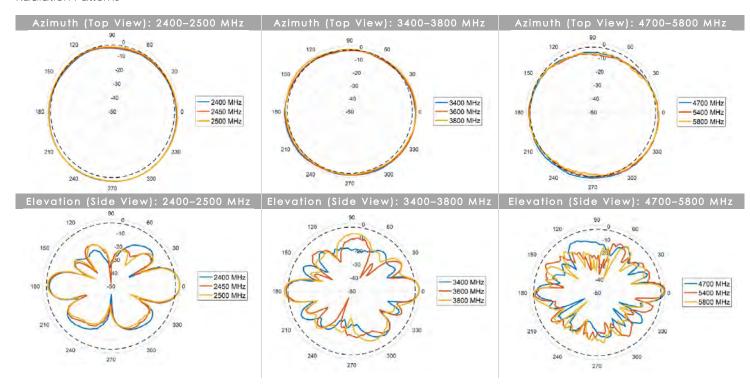
GAIN: (excluding cable loss)



Gain in dBi

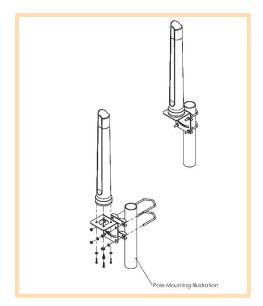
7.5 dBi is the peak gain across all bands from 2400 - 6000 MHz

Radiation Patterns



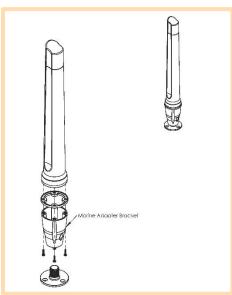


Mounting Options



Pole Mount

L-Bracket 316 Stainless Steel – included (for \emptyset 30-50mm pole)



Marine Bracket Mount

1" -14 TPI female adapter – included

Mounts to standard marine brackets:

- BRKT-37: Flat Mount Optional
- BRKT-38: Ratchet Mount Optional
- BRKT-39: Rail Mount Optional

See Optional Accessories below

Also available: BRKT-41 with 1.25" – 11TPI female adapter (Optional)
See Accessories below



Optional Accessories



BRKT-37

Marine flat mount antenna bracket 1"-14TPI 316 Stainless Steel



BRKT-38

Marine ratchet rail mount antenna bracket 1"-14TPI 316 Stainless Steel



BRKT-39

Heavy duty marine mount antenna bracket 1"-14TPI 316 Stainless Steel

See accessories technical specifications on www.poynting.tech

Contact Poynting

Poynting Antennas (Pty) Ltd - Head Office Unit 4, N1 Industrial Park Landmarks Avenue, Samrand, 0157 South Africa

Phone: +27 (0) 12 657 0050 E-mail: sales@poynting.co.za Poynting Europe Regus Business Center Neue Messe Riem Kronstadter Straße 4 81677 München Germany

Phone: +49 89 208026538

E-mail: sales-europe@poynting.tech