

ANTENNAS | OMNI-121

OMNI-121

ALL-BAND GSM OMNI-DIRECTIONAL ANTENNA



























- Covers the GSM 900, GSM 1800/UMTS and LTE Frequency bands
- Increased connectivity stability
- Machine-to-machine (M2M) capabilities
- Consistent high gain over a very wide frequency band
- Popular choice with installers because of its versatile base station
- Vandal and water resistant enclosure

Product Overview

This medium gain omni-directional antenna covers the GSM 900, GSM1800 / UMTS and LTE frequency bands. It is a light-weight antenna that is easy to install. This is a cost- effective omni-directional solution as it comes with a 8m cable. This is antenna is a popular choice with installers because of its versatile base station. It is also ideal for machine to machine (M2M) applications that are communicating through GSM network (GPRS/ EDGE/ 3G/ HSPA/ LTE)

Features

- Medium gain omni-directional antenna
- Wall and pole mountable
- Base station agile
- Water resistant
- Lightweight
- Covers most international GSM and LTE bands

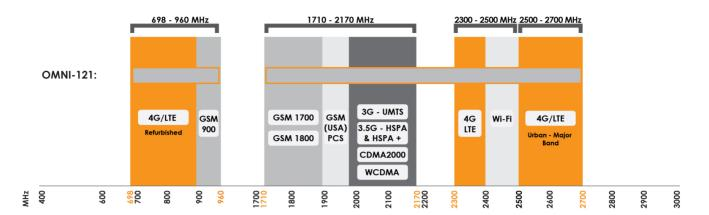
Application areas

- Enables rural and remote wireless service provision
- M2M communications (ATMs, financial data processing, telemetry etc)
- Extending wireless data to weak signal areas (can extend connectivity range by factor of 3 or more)
- Poor data signal reception (indoor or outdoor)
- Slow data transmission connection
- Unstable connection
- Increase system transmission reliability



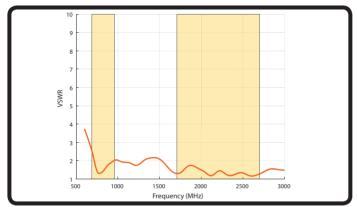
The OMNI-121 works on the 690 - 960 MHz, 1710 - 2700 MHz bands

Indicates the bands on which this antenna works



Antenna Performance Plots

VSWR:

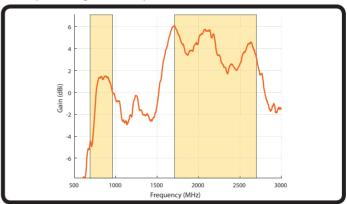


Voltage Standing Wave Ratio (VSWR)

VSWR is a measure of how efficiently radio-frequency power is transmitted from a power source, through a transmission line, into a load. In an ideal system, 100% of the energy is transmitted which corresponds to a VSWR of 1:1.

The OMNI-121 delivers superior performance across all bands with a VSWR of 2.5:1 or better.

Gain: (excluding cable loss)



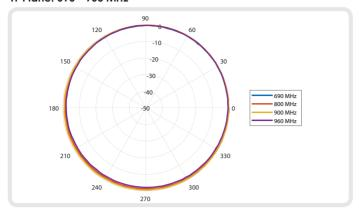
Gain* in dBi

 $\rm 6~dBi$ is the peak gain across all bands from $\rm 690$ - $\rm 2700~MHz$

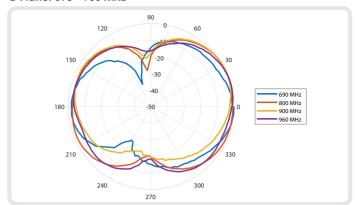
Gain @ 690 - 960 MHz: 1.8 dBi Gain @ 1710 - 2700 MHz: 6 dBi

Radiation Patterns

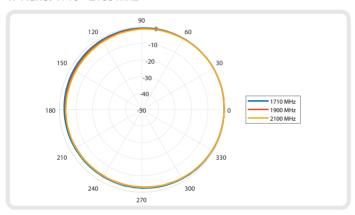
H-Plane: 690 - 960 MHz



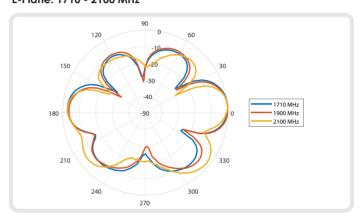
E-Plane: 690 - 960 MHz



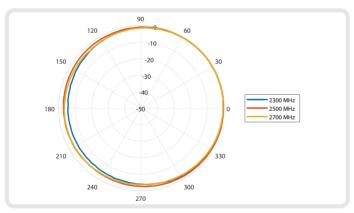
H-Plane: 1710 - 2100 MHz



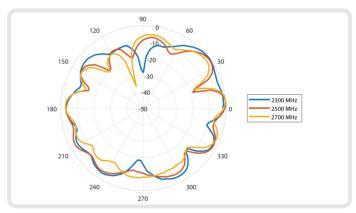
E-Plane: 1710 - 2100 MHz



H-Plane: 2300 - 2700 MHz



E-Plane: 2300 - 2700 MHz



Electrical Specifications

Frequency Bands: 690-960 MHz 1710-2700 MHz

Gain (Max): 6 dBi VSWR: < 2.5:1 10 W Feed Power Handling: Input impedance: 50 Ohm (nominal)

Polarisation: Linear Vertical 0.35 dB/m @ 900 MHz Cable loss:

0.53 dB/m @ 2000 MHz 0.6 dB/m @ 2500 MHz

DC Short:

Mechanical Specifications

Product Dimensions (L x W x D): 555 mm x 50 mm x 50 mm 595 mm x 130 mm x 65 mm Packaged Dimensions: Weight: 0.50 kg Packaged Weight: 0.65 kg ABS (Halogen Free) Radome Material: Radome Colour: Pantone - Cool Gray (1C)

RAL - 7047 Pantone - Black End Cap Colour: RAL - Black

Environmental Specifications

Wind Survival: 160 km/h Temperature Range (Operating): -40°C to +70°C **Environmental Conditions:** Outdoor/Indoor Up to 98% Operating Relative Humidity: Storage Humidity: 5% to 95% - non condensing -40°C to +70°C Storage Temperature: Flammability rating: UL 94-HB

Product Box Contents

A-OMNI-0121-V3 Antenna: Pole up to 50mm diameter Wall Mounting Bracket: and Pole mount stainless steel bracket Cable Length: 8m ±5% HDF 195 Cable Type:

The connector is factory mounted to the antenna



Connector:





SMA (m)

Ordering Information

Commercial name: OMNI-121 Order Product Code: A-OMNI-0121-V3 EAN number: 6009693810709

Additional Accessories Available

Extension Cables: Up to 15m HDF 195

Various connectors available Installation poles and brackets available

For more detailed information and availability in your region, visit our web site: www.poynting.tech

Certification Approvals and Standards

IP 65 Water Ingress Protection Ratio/Standard: Impact resistance: IK 08 MIL-STD 810F/ASTM B117 Salt Spray: Complies with UL, CE, EN, Product Safety: CSA and IEC standards









Contact Poynting

Poynting Antennas (Pty) Ltd - Head Office

Unit 4, N1 Industrial Park Landmarks Avenue, Samrand, 0157 South Africa

Phone: +27 (0) 12 657 0050 E-mail: sales@poynting.co.za

Poynting Europe

Regus Business Center Neue Messe Riem Kronstadter Straße 4 81677 München Germany

Phone: +49 89 208026538

E-mail: sales-europe@poynting.tech