



# **Description**

The NVT Model NV-ET1804 TBus PoE+ Transmitter is a compact bus-architected media converter that delivers 10/100 BaseT Ethernet and PoE+ power via coax, UTP or 2-Wire or Shielded Twisted Pair cable. These transmitters are extremely simple to use, with no IP or MAC addressing required. Status LEDs indicate power and link connectivity/quality/activity for RJ45 and TBus ports.

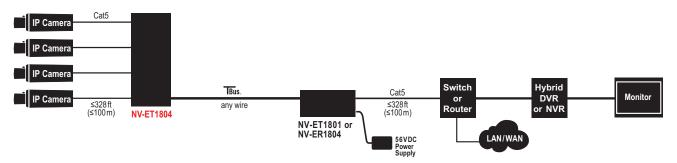
The NV-ET1804 TBus Ethernet Transmitter is backed by NVT's award winning customer support, Limited Lifetime Warranty and advance replacement.

\* Distance and number of devices supported may be lower due to power supply capacity and wire voltage-drop. See wire distance chart on page 4. Aggregate TBus bandwidth is dynamically allocated (shared based on traffic), and decreases with wire distance. High bandwidth streaming devices (>15Mbps) that employ unusually "chatty" protocols (TCP/IP, TFTP, etc.) are not recommended. Use RTP/UDP instead.

## **Features**

- Transmit 10/100/PoE+ BaseT, over Coax 8,000ft\* over RG-59U; 2,000ft over 2-Wire/UTP; 1,300ft over Shielded Twisted-Pair\*
- Use with the NV-ER1804 (4-Port)
- Powers PoE, PoE+, or High Power PoE cameras (or other PoE devices), up to 50 watts
- · Easy configuration, no PC required
- Transparently supports all networking protocols (UDP, TCP/IP, HTTP, Multicast etc.)
- Advanced 128-bit AES encrypted transmission and PoE+ power technology
- Built-in transient protection; industrial temperature range
- · Limited lifetime warranty

# **Typical Application**





## **Network Video Technologies**

(+1) 650.462.8100 • US +44 (0) 20.8977.6614 • UK www.nvt.com • info@nvt.com

## **RJ45 ETHERNET INTERFACES (4 each)**

Connectivity: 10/100/1000 BaseT IEEE 802.3ab

auto-negotiation, auto MDI / MDX crossover

PoE Power: This Power Sourcing Equipment (PSE) detects and supports Powered Devices

(PDs) that are compatible with IEEE 802.3af or 802.3at, or PDs that draw up to 50 watts.

For maximum power distance, 56VDC

appears on all eight RJ45 pins\*.

Protection: Industrial transient protection
Thermistor current protection

Wire type: Cat5 or better

Distance: up to 328 feet (100m)

#### **TBus LINK INTERFACE**

Connectivity: BNC or RJ45

Wire type: Coax, single- or multi-pair UTP, 18/2, or STP wire

Impedance:  $25 \text{ to } 100 \Omega$ 

Topology: Bus architecture supports star, daisy-chain, or

combination. One control-room Receiver may support multiple remote TBus Transmitters.

Data throughput: 150 Mbps total network bandwidth\*

with dynamic bandwidth allocation

Latency: 3 mS

Transmission technology: IEEE 1901

Wire distance: Up to 8,000 feet, 1.5 miles (2.5km)\*

Encryption: 128-bit AES, through one-button joining

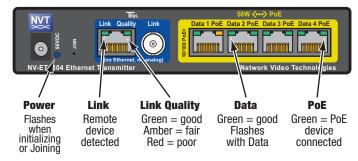
### \*IMPORTANT NOTE:

Data rate, distance, and number of devices may be lower due to wire voltage-drop, power supply capacity, or signal attenuation. See page 4.



For safety, never use more than two power supplies within a TBus channel. Never use more than one 60 watt remote power supply on each TBus channel.

#### **LED STATUS INDICATORS**



#### **MECHANICAL / ENVIRONMENTAL**

Body Dimensions: 6.00in (152mm) wide

1.39in (35mm) high 4.40in (112mm) deep excluding connectors

Product weight: 1.21lb (0.54kg)
Packaged weight: 1.36lb (0.62kg)

Operating / storage temperature:

-40°F to 185°F (-40°C to +85°C) 20 to 85% relative humidity

non-condensing

Power consumption: ≤ 3W

Generated heat: 10 BTU/hour

Transient immunity: 5 x 20µS 3,000A, 6,000V ESD 20KV, 200pF

#### **POWER SUPPLY**

Power is usually supplied by the TBus Receiver. For optional supplemental local power, an additional class 2 power supply may be purchased. These supplies are external inline, with an IEC380-C14 power inlet and a 6ft (1.18m) line cord. Input voltage is 100~240VAC 50/60Hz. A molded P1J 5.5mm barrel connector provides a class 2 (SELV) regulated output.

Model NV-PS56-60W: 56V 60W

4.90in (124mm) long

2.00in (51mm) wide

1.25in (32mm) high, 0.6lbs (300g)

Model NV-PS56-90W: 56V 90W

5.77in (147mm) long 2.36in (60mm) wide

1.27in (32mm) high, 0.94lb (430g)

Operating / storage temperature:

-40°F to +185°F (-40°C to +85°C) 20 to 5% relative humidity non-condensing

Transient Immunity: 5x20µS 3000A, 6000V ESD 20KV, 200pF

Use only the power cord provided with the unit or equivalent UL approved type SPT-2, SVT, or SJT 18/3 AWG 100~240 VAC, 1 Amp 60°C max 15ft (4.5m) long. One end with IEC380-C13 appliance coupler and the other end with NEMA 1015P or equivalent for your country.

#### REGULATORY

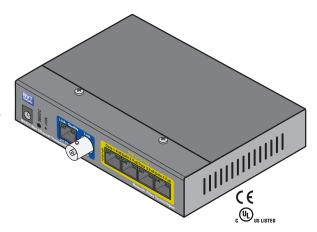
UL Listed to IEC/UL 60950-1 Complies with FCC part 15A limits



#### **WARRANTY**

Limited Lifetime

Specifications subject to change without notice.



NV-ET1804: Four port transceiver only

NV-PS56-60W: 56VDC power supply, 60 watts

with IEC line cord



NV-PS56-90W: 56VDC power supply, 90 watts with IEC line cord



**NV-BNCT**: BNC "T" adaptor



NV-EC4BNC: 1:4 BNC splitter adaptor



BNC to 2-Wire Adaptor **NV-BNCA:** 



NV-RJ45A: RJ45 to Screw Terminal Adaptor



RJ45 Patch Cord, 4-pair 3' (1m) NV-PC4PR:



The distance capability of wire is dependant on its ability to deliver DC power, and separately, to deliver high-frequency data signals.

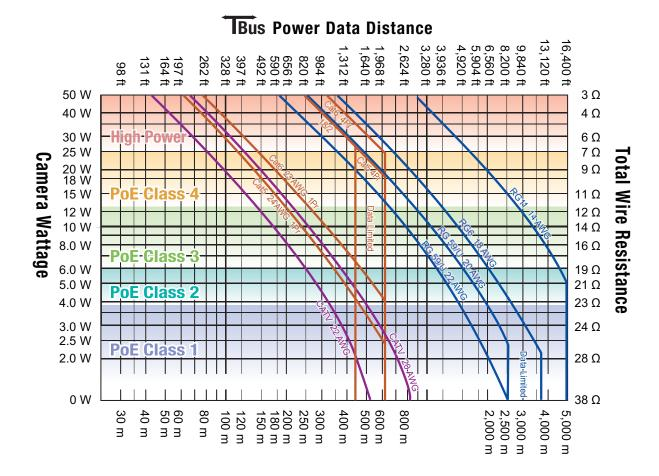
The graph below shows maximum power delivery when using a 56V power supply. If you are locally powering your camera (or other remote device), then this graph does not apply.

# A Distance Calculator can be found at www.nvt.com.

PoE devices require a minimum of 43V to operate. With a 56V supply, we have up to 13V of allowable voltage drop on the wire.

The voltage will dip in proportion to the remote (camera) load. The graph below shows what PoE power distances are supported for various loads and wire types.

- Start with the camera wattage at the left. Sometimes IP cameras are listed as to their PoE Class rather than wattage.
- Now read over to the right until you find your kind of wire.
   Then look up (feet) or down (meters) to find your maximum distance.
- If your wire is not among the examples, simply measure its Total resistance and find the value on the right side of the Graph. The maximum supported wattage is on the left.
- There are a wide variety of wire qualities, from copper-plated steel at the low end (CATV wire) to high performance lowloss pure copper.





**Network Video Technologies** 

(+1) 650.462.8100 • US +44 (0) 20.8977.6614 • UK www.nvt.com • info@nvt.com